

# Talawanda School District 2022 Finance & Levy Facts

LINKS to TSD Website-LEVY FACTS INFO Pages

# What will an approved levy cost TSD taxpayers?

-Butler County Auditor (<a href="https://www.butlercountyauditor.org/">https://www.butlercountyauditor.org/</a>) Search: Click Levy

\*BCAuditor Levy: Information/Cost is for the year

-5.7 Mills for a Permanent Operating Levy → \$4.8M revenue would be generated each year

-\$199.50 Per \$100,000 Tax/Market Value (\$16.58 Per Month) for the Year

\$100,000	\$150,000	\$200,000	\$250,000	\$300,000
35%	35%	35%	35%	35%
\$35,000	\$52,500	\$70,000	\$87,500	\$105,000
0.0057	0.0057	0.0057	0.0057	0.0057
\$199.50	\$299.25	\$399.00	\$498.75	\$598.50
\$0.55	\$0.82	\$1.09	\$1.37	\$1.64
\$16.63	\$24.94	\$33.25	\$41.56	\$49.88
	35% \$35,000 0.0057 <b>\$199.50</b> \$0.55	35% 35% \$35,000 \$52,500 0.0057 0.0057 <b>\$199.50 \$299.25</b> \$0.55 \$0.82	35% 35% 35% \$35,000 \$52,500 \$70,000 0.0057 0.0057 0.0057 <b>\$199.50 \$299.25 \$399.00</b> \$0.55 \$0.82 \$1.09	35% 35% 35% 35% \$35,000 \$52,500 \$70,000 \$87,500 0.0057 0.0057 0.0057 0.0057 \$199.50 \$299.25 \$399.00 \$498.75 \$0.55 \$0.82 \$1.09 \$1.37

September 2013 eliminated Rollbacks (State reimbursement) on any new levies. No discounts for homeowner's.

**TSD: Levy History** 

OPERATIONAL LEVIES			BOND LEVIES			
Year	Voted Mills	Effective Mills	Year	Building	Millage	Current
1976	24.81	7.34	1987	TMS	6.3	PAID
1980	6.9	2.62	2003	Bogan	1.19	1.0
1988	7.9	3.48	2008	THS	4.7	3.5
2000	6.5	4.36				
2004	1% Income Tax					

# **Expenditure Per Pupil Information**

FY21 CUPP Report: \$13.5K FY21 Report Card: \$11.8K

#### Why the variance in numbers?

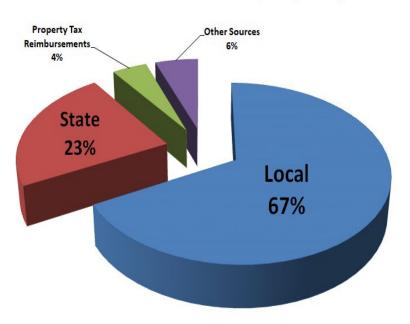
The difference is a weighted or unweighted cost per pupil. The CUPP report uses an unweighted cost/pupil. The report card 'weights' students with disabilities and economically disadvantaged students, which lowers the metrics....or cost/pupil.

#### **FY21 CUPP Report**

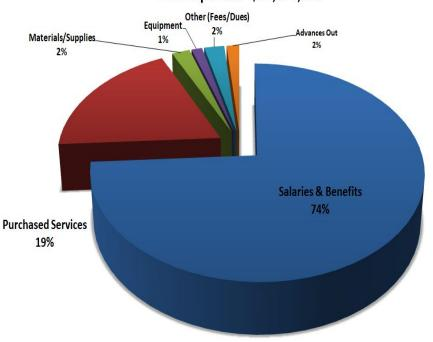
#### Building Expenditures INSTRUCTION Operations TSD: 61.2% Similar District Avg: 59.8% **Staff Support Pupil Support** TSD: 7.4% TSD: 3.1% OH Avg: 59.7% Similar Avg: 7.1% Similar: 3.5% OH Avg: 6.7% OH: 3.4%

# **General Fund Revenue & Expenses**

FY22 Revenue Sources: \$37,701,389



FY22 Expenses: \$37,675,326




## How has Talawanda Addressed This Issue?

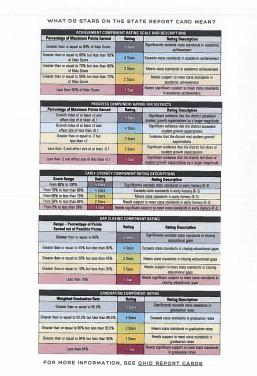
- Auditor of State Performance Audit-March 2020
- Building/Departmental Budgets 20% cuts since FY21: \$550.9K CUM Savings
- Retirement Incentive June of 2020: \$641.2K in savings spread over 4 years
- Negotiated Salary COLA for ALL staff (1% in 2022/23 and 0% in 2023/24)
- Hirings/Retentions/High Quality Savings (\$650,000 est, \$350,000, \$517,000 and \$133,000) Total: \$1,650,000
- Eliminated 12.5 Teaching, 1 Administrator, .5 Treasurer, 1.5 Central Office Staff
- Changed Start/End Times-Saved Transportation Excess Cost: FY22 \$41.5K

# Addressing the Fiscal Issues Continued

- Bulk purchasing including food service
- Outsourced part of custodial services (Kramer and THS) we did this prior to
  '19
- Right Sized Cafeteria and Custodial Staff
- Provided In House Trainings and Professional Development
- Strategic Plan with a Master Facilities Plan Updated
- \*Additional Information Found:
- www.talawanda.org Click 2022 Levy Facts

# **Talawanda Report Card Information**







## **Contact Information & Additional Resources**

Please contact <a href="mailto:levyinformation@talawanda.org">levyinformation@talawanda.org</a>, or email <a href="mailto:therouxe@talawanda.org">therouxe@talawanda.org</a> or <a href="mailto:therouxe@talawanda.org">tafelskis@talawanda.org</a> if you have questions.

### **HELPFUL LINKS**

**LEVY Facts, Questions & Answers** 

Video Updates

Presentations to Community Groups

**Additional Resources** 

# Thank you...Any Questions?

We continue to revise our presentation slides.

Additional Information found at <a href="https://www.talawanda.org">www.talawanda.org</a> (2022 Levy Facts and Treasurer/Finance Department)